FUTURE OF NURSING™ Campaign for Action





RN-to-BSN: Tracking Bachelor's Degrees Now and Tomorrow

December 15, 2016

Patricia Polansky, RN, MSN Tina Gerardi, MS, RN, CAE Joanne Spetz, PhD

Today's Webinar

FUTURE OF NURSING™ Campaign for Action

- Discuss state-by-state progress on rates at which registered nurses are gaining bachelor's degrees.
- Review a projection tool states can use to customize graduation data to measure movement toward the Institute of Medicine recommendation that 80 percent of nurses have a baccalaureate degree by 2020.



Tina Gerardi, MS, RN, CAE
Deputy Director

APIN National Program Office



Patricia Polansky, RN, MSN
Director
Program Development and Implementation
Center to Champion Nursing in America



Joanne Spetz, PhD

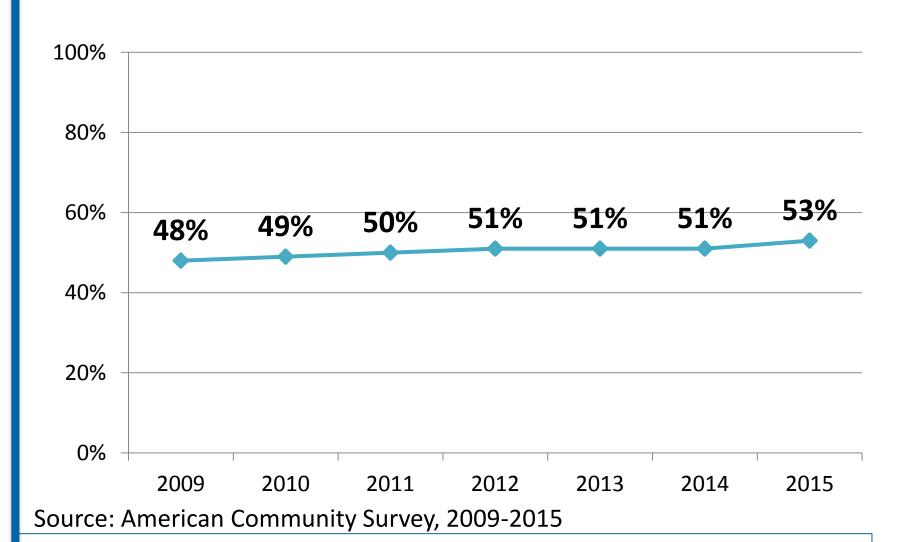
Professor, Philip R. Lee Institute for Health Policy Studies
Associate Director for Research, Healthforce Center
University of California, San Francisco

Multiple Sources of RN Education Data

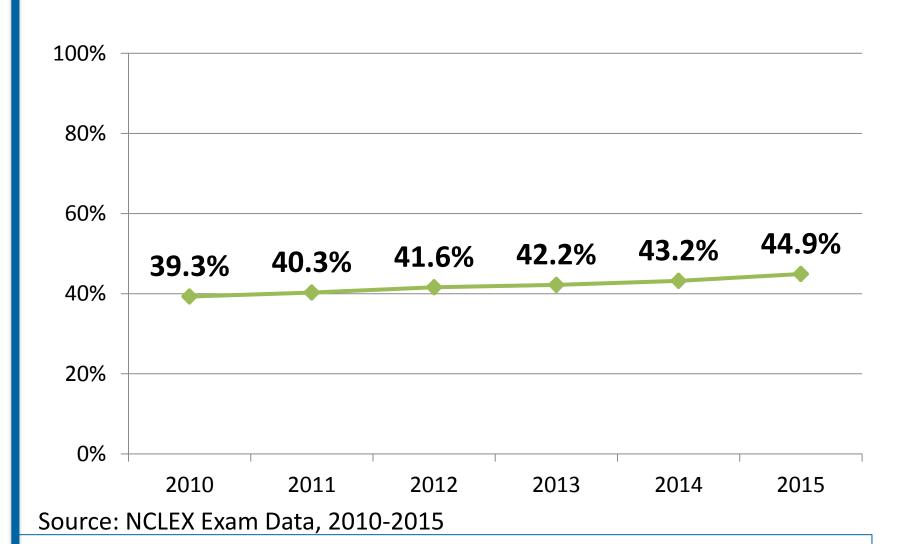


- American Community Survey (US Census)
 - Does not have large sample sizes for small states big errors in the data
- State-level surveys
 - Not all states have such data
 - Not always available historically
 - Not always tabulated to report whether highest education is BSN or higher degree in any field
- NCSBN/Forum survey
 - 2013 and 2015 only
 - Excel file received by states not easy to analyze

Percent of RNs in the US with BS in Nursing FUTURE OF NURSING Campaign for Action

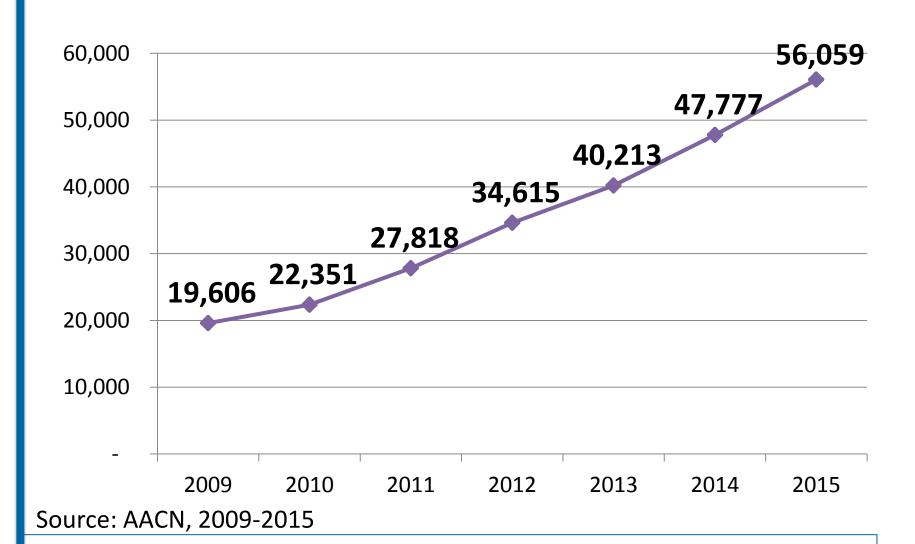


Percent of First-Time NCLEX Test-Takers in the US with BSN or MSN

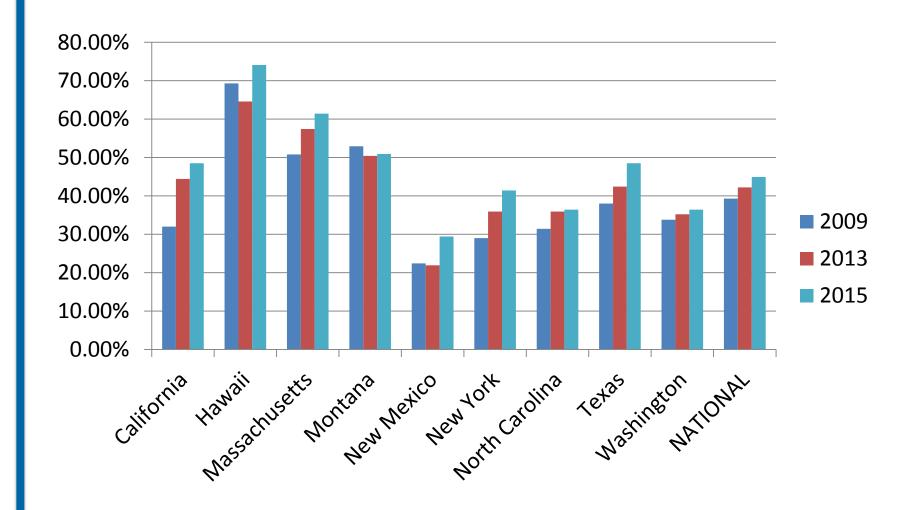


Number of RN-to-BSN Graduates in the US





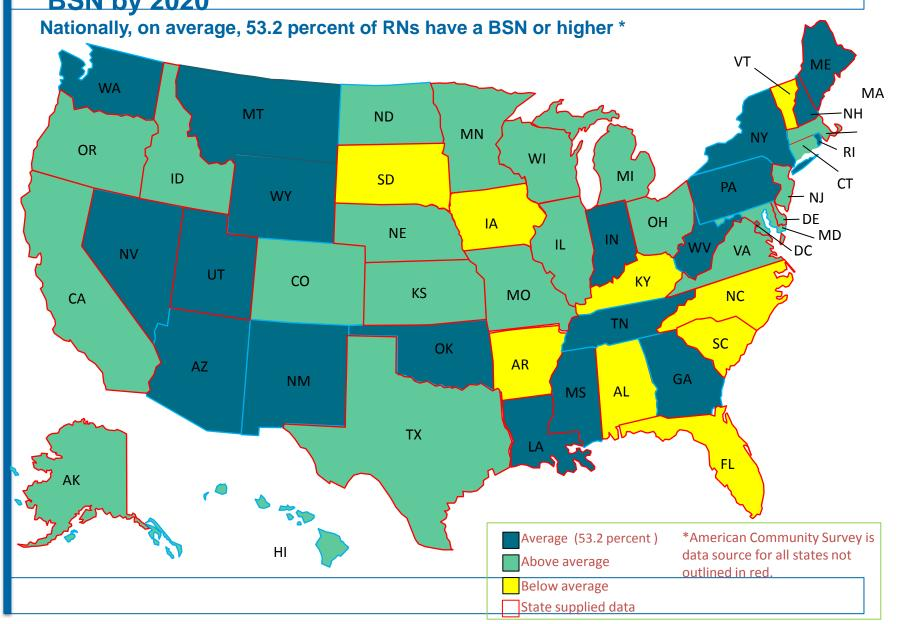
NCLEX First-Time Takers on a Chart



State-by-State Progress Toward 80 Percent BSN by 2020

FUTURE OF NURSING™

Campaign for Action



Ten Highest and Ten Lowest Percentages 2015



North Dakota	69.8%	South Dakota*	49.2%
District of Columbia*	67.0%	South Carolina*	46.0%
Minnesota*	65.0%	Kentucky	46.0%
Delaware*	63.5%	Oklahoma	45.8%
Hawaii	62.9%	Alabama*	45.8%
Michigan*	62.3%	Florida*	45.7%
Idaho*	62.2%	Vermont*	43.5%
California*	61.5%	lowa*	41.2%
Nebraska*	61.3%	Arkansas*	40.0%
New Jersey*	61.1%	Wyoming	38.3%

Forecasting Future BSN Progress: Using Current Data to Estimate the Future



- Current share of RNs with BSN
 - Age distribution how soon will non-BSN RNs retire?
 - Data source: American Community Survey
- Current graduation patterns
 - Age distribution of new graduates
 - Data source: California BRN Annual Schools Report
- RN-to-BSN completions
 - Age distribution
 - Data source: California Survey of RN Education Experiences



Press *1 on your telephone key pad to ask a question (Please be sure to record your name after the prompt)

OR

Use the "chat" feature to send "everyone" a question.



If you are having trouble asking a question, please click the "Raise Hand" button on the bottom right of your screen

You can find the recording, webinar summary, and additional resources by going to: www.campaignforaction.org/webinars.

Campaign Resources



Visit us on the web at www.campaignforaction.org For webinar resources: http://campaignforaction.org/resources





f http://facebook.com/campaignforaction



www.twitter.com/campaignforaction